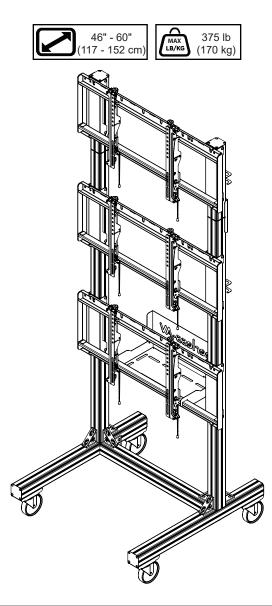
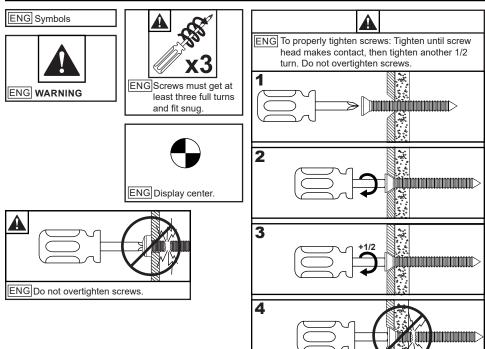


DS-C560-1X3





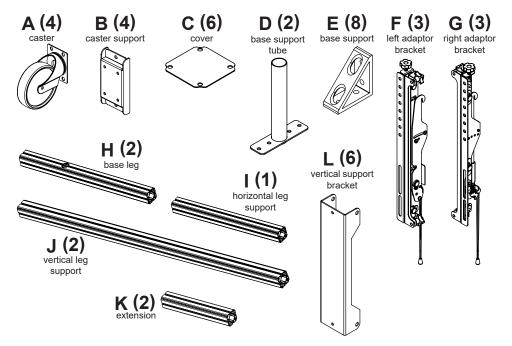
ENG - Do not begin to install product until you have read and understood the instructions and warnings contained in this user guide. Always use an assistant or mechanical lifting equipment to safely lift and position equipment. This product must be installed onto flat, hard, level surface to prevent tipping. Use with heavier displays may result in instability causing tip over resulting in death or serious injury. The cart or stand is not affixed or secured to the floor, and may therefore tip over and/or fall if screen and/or stand is shaken or hit. Displays must be removed before moving cart. Not recommended for use in areas with heavy traffic. This product is intended for indoor use only. Use of this product outdoors could lead to product failure or personal injury. Screws must be tightly secured. Do not overtighten screws or damage can occur and product may fail. Never exceed the Maximum Load Capacity. Be careful not to pinch fingers when operating the mount. Death or serious injury may occur when children climb on audio and/or video equipment furniture. A remote control or toys placed on the furnishing may encourage a child to climb on the furnishing and as a result the furnishing may tip over on to the child. Relocating audio and/or video equipment to furnishing collapsing or over turning onto a child. For support please call customer care at 1-800-865-2112.

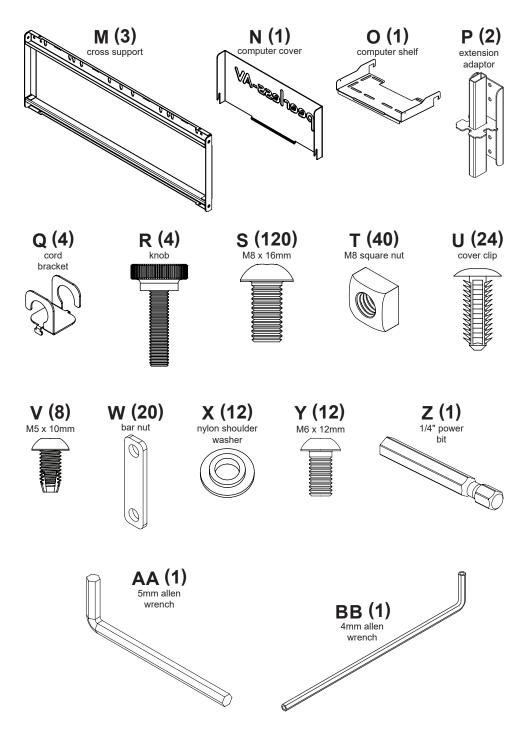


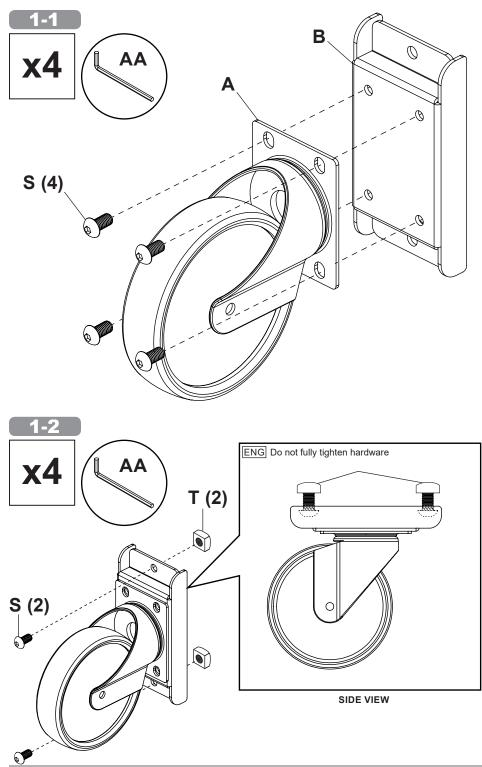
ENG This page intentionally left blank.

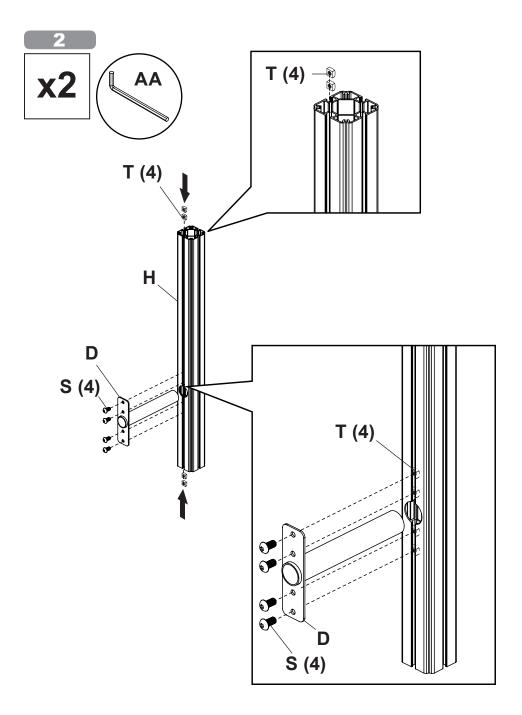
ENG Parts (Before beginning, make sure you have all parts shown below).

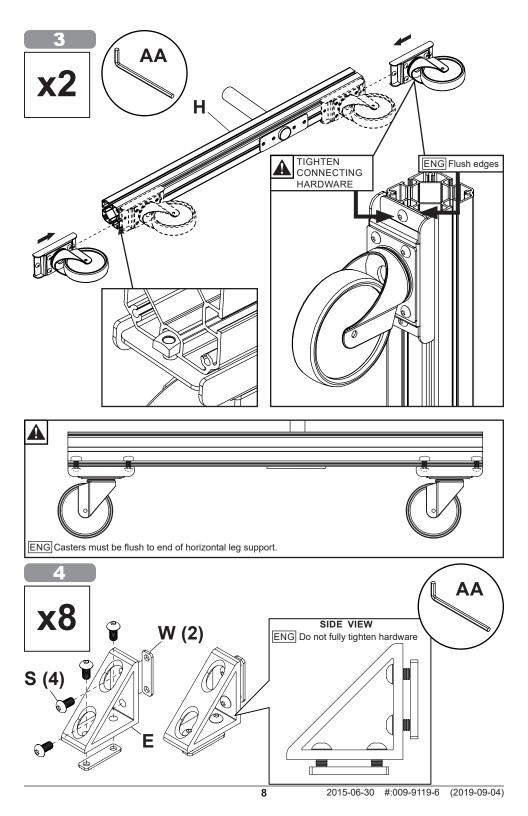
Parts List			
	Description	Qty	Part #
Α	caster, 5" swivel	4	600-0026
В	caster support	4	145-T1799
С	cover	6	145-T1809
D	base support tube	2	145-T1812
E	base support	8	560-T1261
F	left adaptor bracket	3	146-1609
G	right adaptor bracket	3	146-1608
н	base leg	2	145-T1767
1	horizontal leg support	1	146-T1340
J	vertical leg support	2	146-T1131
К	extension	2	145-T1778
L	vertical support bracket	6	145-T1806
М	cross support	3	146-T1904
Ν	computer cover	1	145-T1930
0	computer shelf	1	145-T1931
Р	extension adaptor	2	145-T1935
Q	cord bracket	4	146-T1321
R	knob	4	560-1160
S	M8 x 16mm socket button screw	120	520-9527
Т	M8 square nut	40	530-1066
U	cover clip	24	590-0317
V	M5 x 10mm type-f, socket pin screw	8	520-1164
w	bar nut	20	146-1319
Х	nylon shoulder washer	12	590-2233
Y	M6 x 12mm socket pin screw	12	520-1050
Z	1/4" power bit	1	560-0263
AA	5mm allen wrench	1	560-9640
BB	4mm allen wrench	1	560-9646

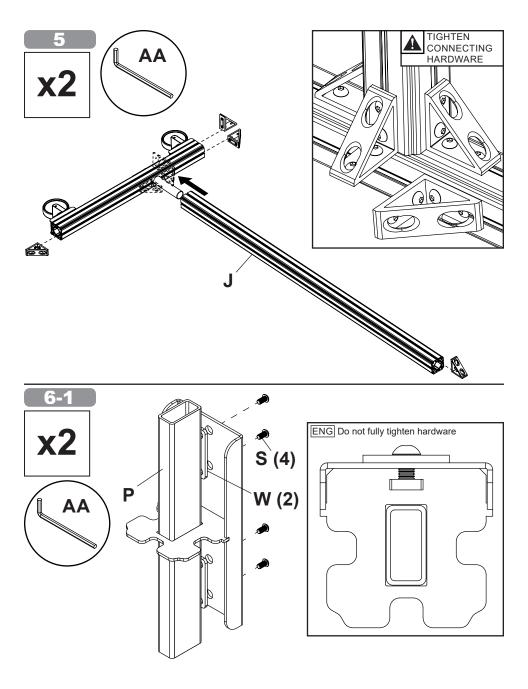


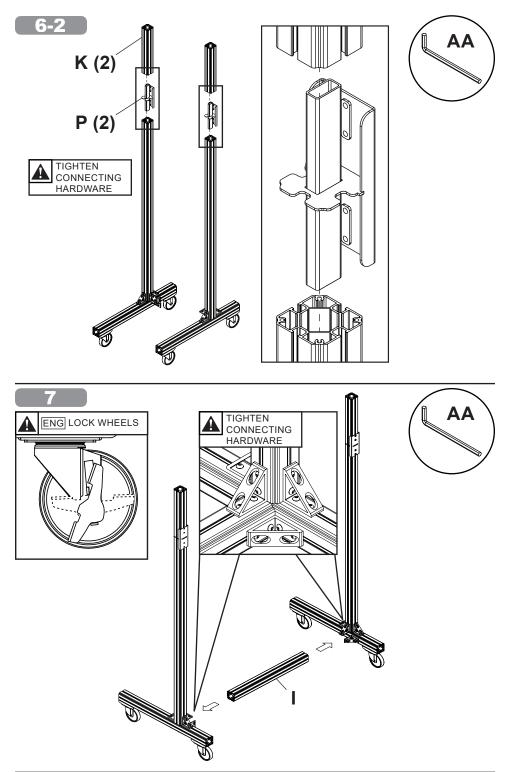


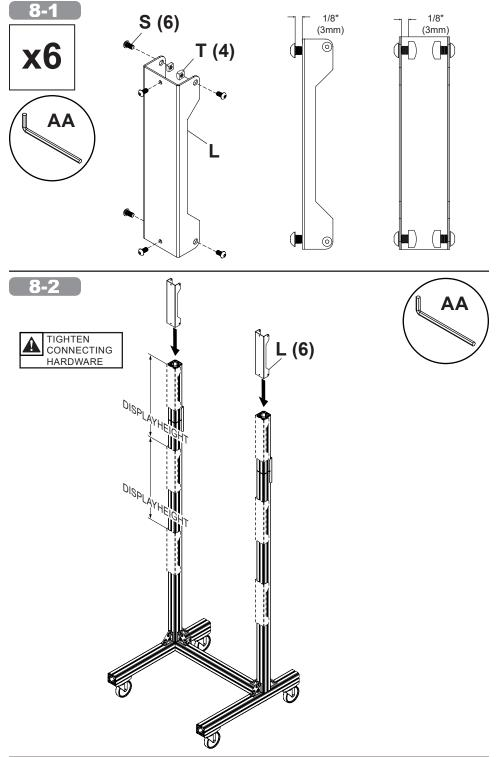


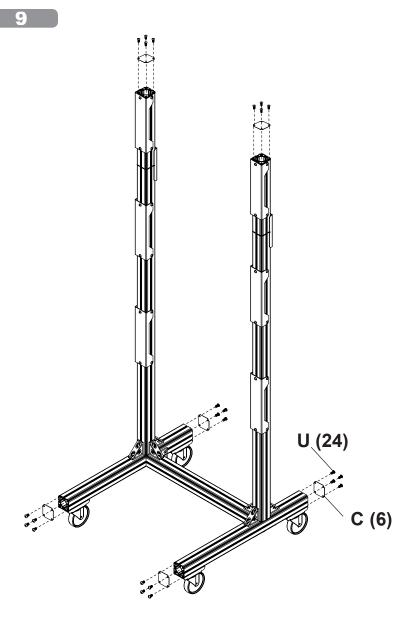


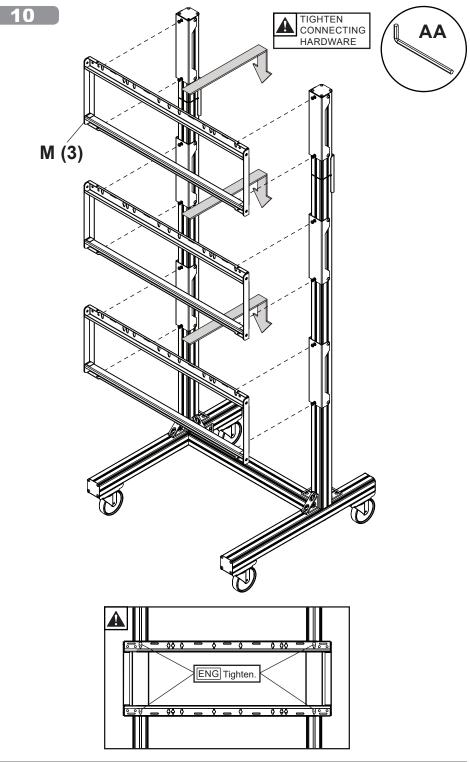


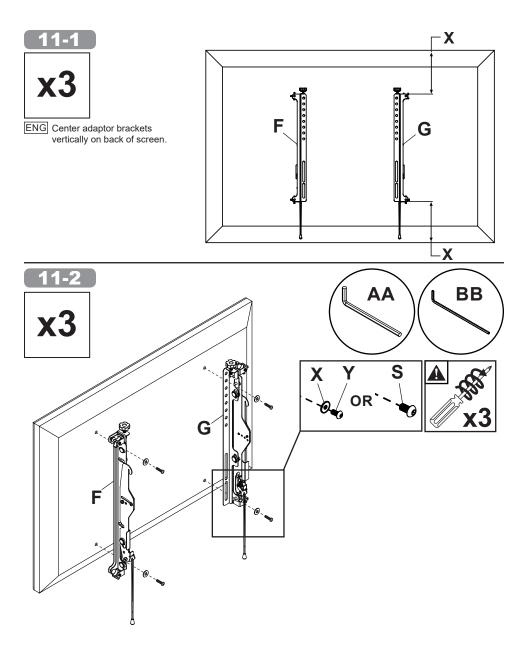


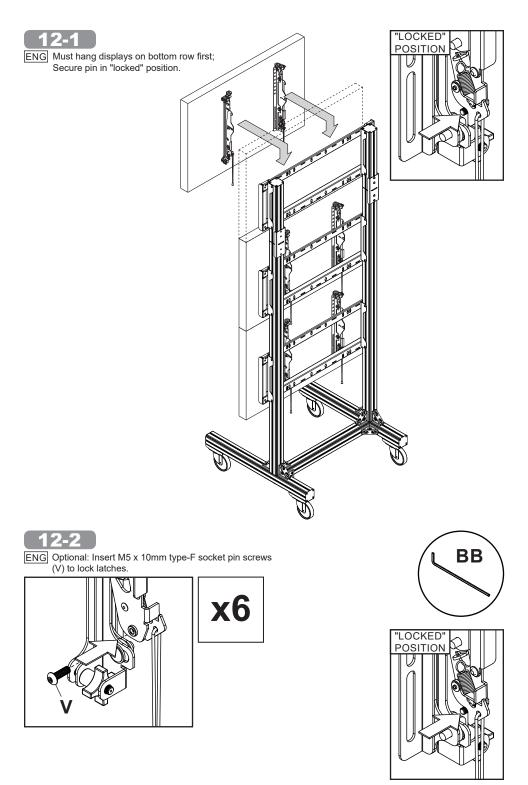




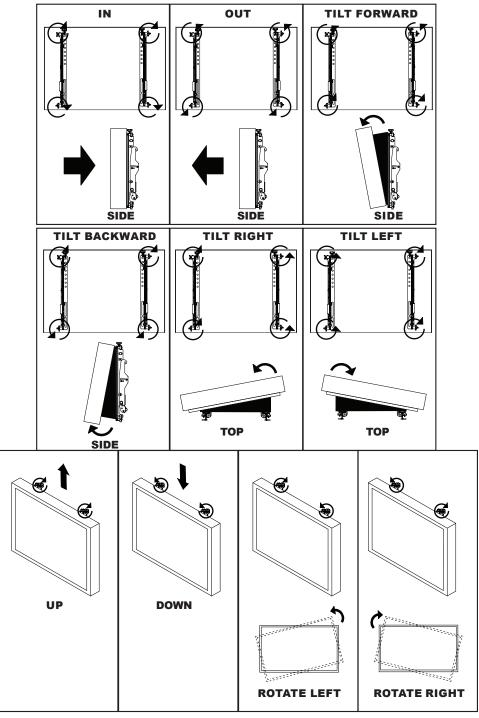


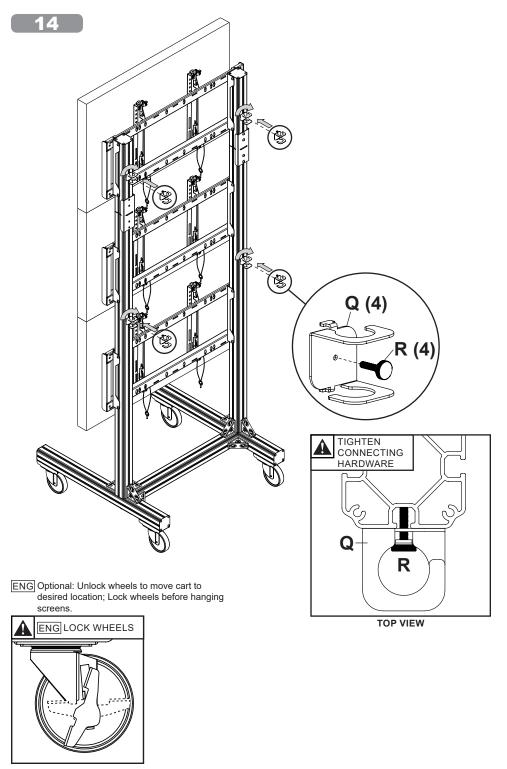


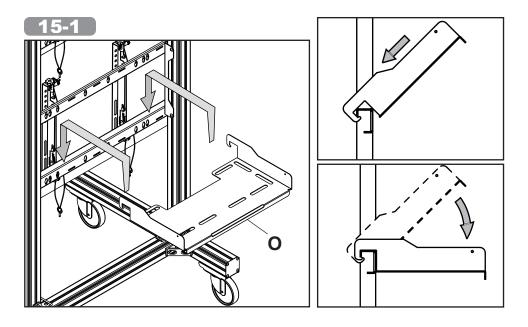




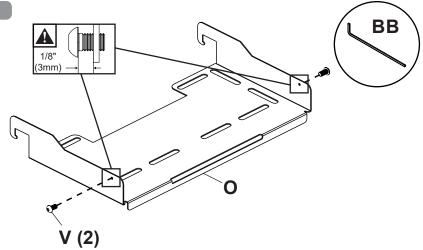
13 ENG Display adjustment

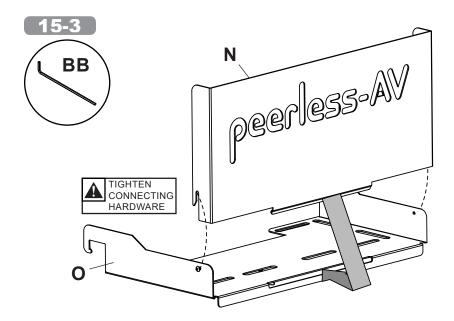






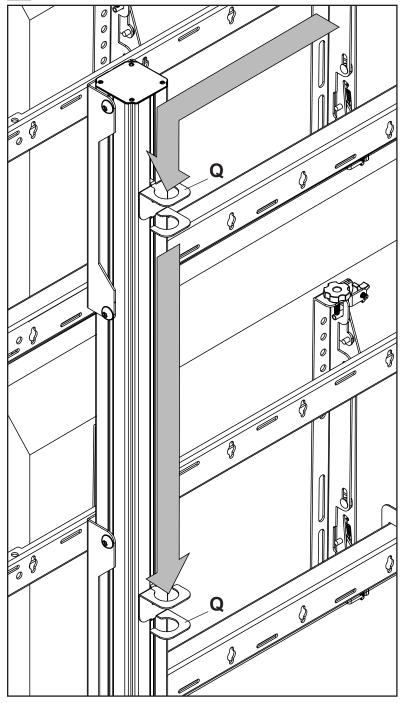






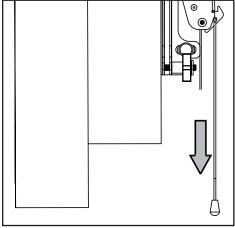


ENG Route cables through cord brackets.

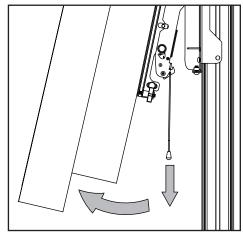




ENG Display removal



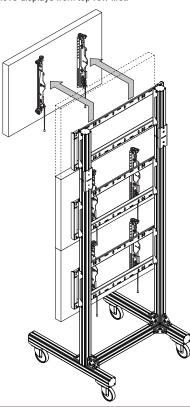
ENG Pull down on bracket cords and hold.

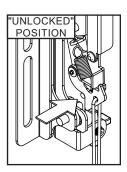


```
ENG Swing screen away from cart and lift to remove.
```

18

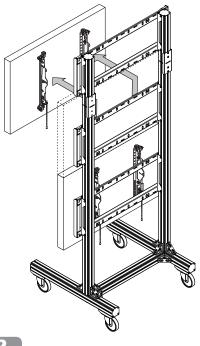
ENG Remove displays from top row first.





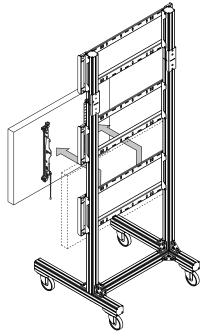


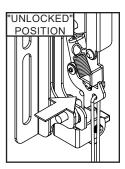
ENG Repeat step 16 to remove displays from middle row second.

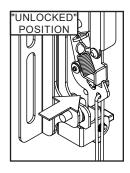




ENG Repeat step 16 to remove displays from bottom row last.







LIMITED FIVE-YEAR WARRANTY

Peerless Industries, Inc. ("Peerless-AV") warrants to original end-users that each Peerless-AV® mounting product will be free from defects in material and workmanship, under normal use, for the applicable warranty period (from date of the original installation of the product). At its option, Peerless-AV will repair or replace, or refund the purchase price of, any product which fails to conform with this warranty.

Any implied warranty of merchantability or fitness for a particular purpose shall be limited to the period of the express warranty set forth below.

In no event shall Peerless-AV be liable for incidental or consequential damages, whether or not secured by a security device which may be included with the product.

Some states do not allow limitations on how long an implied warranty lasts, or the exclusion of incidental or consequential damages, so the above limitation and/or the above exclusion may not apply to you.

This warranty does not cover damage caused by incorrect selection, installation or the failure to follow Peerless-AV instructions or warnings when installing, using or storing the product.

This warranty gives specific legal rights, and you may also have other rights which vary from state to state. To make a warranty claim in North America, contact Peerless-AV customer care at 1-800-865-2112. See complete global warranty information for regions outside North America at www.peerless-av.com/en-uk/customer-care/warranties-returns.



Peerless-AV 2300 White Oak Circle Aurora, IL 60502 Email: tech@peerlessmounts.com Ph: (800) 855-2112 Fax: (800) 359-6500 www.peerless-av.com

© 2019, Peerless Industries, Inc.

Peerless-AV Europe Unit 3 Watford Interchange, Colonial Way, Watford, Herts, WD24 4WP, United Kingdom Customer Care 44 (0) 1923 200 100 www.peerless-av.com

© 2019, Peerless Industries, Inc.

Peerless-AV de Mexico Ave de las Industrias 413 Parque Industrial Escobedo Escobedo N.L Mexico 66062 Servicio al Cliente 01-800-849-65-77 www.peerless-av.com

© 2019, Peerless Industries, Inc.